Important Instructions:

Please read the Instructions carefully before starting Online Admission Process:

- You must have valid and active email address for correspondence/ communication with CCO
- Roll number slip, exam center, dates for entrance test and interview will be intimated to you
 online (through admission portal as well as email), so remember the email and password you
 entered during signup process.
- Mobile number and email address must be active at all times for correspondence.
- Candidate Photo should be recent one with blue background and ensure to align it well with the available space at the portal.
- Upload all required documents in straight position and readable formats.
- College management reserves the right to reject your application in case of incomplete application or absence of paid fee challan.

How to Apply?

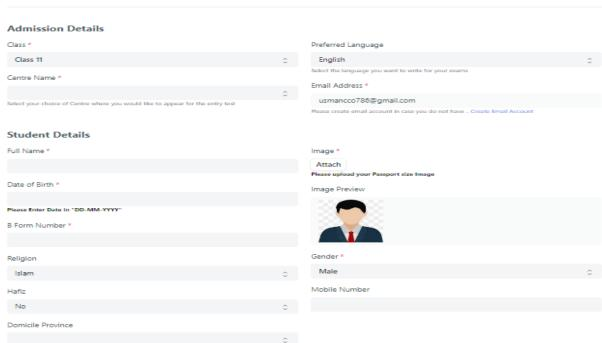
Step#1

- Create email login password by using <u>sign up</u> button.
- Now login using your email & password.

Step#2

Fill your application form and attach necessary documents and save your informations.





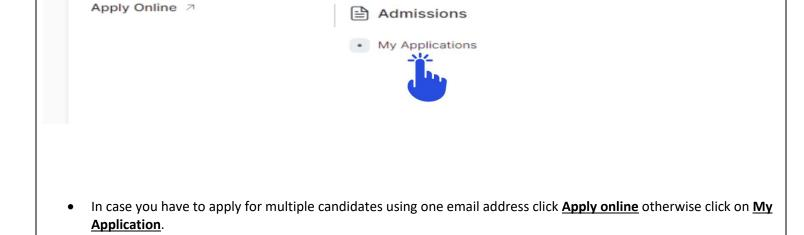
Parent's/Guardians Details						
Father's Name *				Occupation *		
Father's CNIC *				Total Income *		
				0.00 Please enter your Annual Income		
Mother's Name *				WhatsApp Number *		
Yes Please check this if you want to add Guardian Details				Please Enter Father's or Mother's Mobile Number		
Board	d Deta	ils				
Roll Num (9th) *				Group *		
					٥	
Board Registration Num *				Select the group in which you want to continue in class 11th		
9th Details				Total Marks *		
Ciass			0	0.00		
Institute *				Obtained Marks *		
				0.00		
Year *				Board *		
	aiting Resu					
Click on t	the box if cla	ss 10 result is not declared till the date				
Address Details						
Postal Address *				Province *		
					٥	
City *				Country *		
				Pakistan		
Documents						
Instructions						
Every Image should be less than 10MB						
Document Attachments						
	No.	Description *	Attachment *			
	1	B Form				
0	2	Result Card (9th)				
	3	Hope Certificate (if result is not				
Add Row						
Declaration						
Undertaking Declaration						
I undertake to accept the results of the Written Entrance Examination and the Interview without any reservation. I shall not question these results in				I hereby declare that my son / ward has not been suffering from any chronic disease such as, COVID 19, Diabetes, Cardiac trouble, Asthma, T.B.		
any manner and shall not indulge in any correspondence about them.				etc. Warning: If found otherwise, his admission in the college is liable to be cancelled at any time during his stay at the college.		
I Agree Check this to confirm that you have read the Undertaking and Declaration and agree to the						
above terms.						

Discard Save

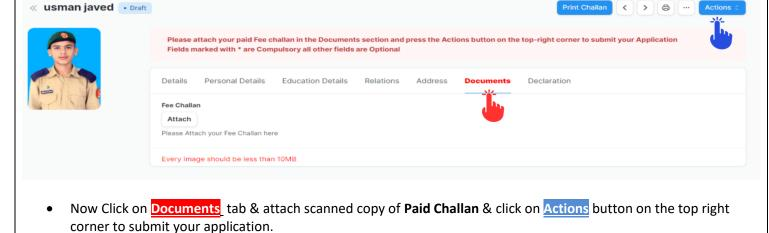
Step#3 (Most Important Step)

Applicant

After saving the application form you will receive an email in which <u>Challan Form</u> is attached. You have to pay the challan and attach the paid challan scanned copy by signing into your admission portal by Passing through following Frappes. Note please: (Everytime After signing in the first thing you have to do is press Ctrl+Shift+R & Mobile Phone users have to click on round shape top right corner then Click on Reload, If the screen icon is not visible, you need to right-click on the college logo)







- In case you feel you have to edit your informations, do it, save application then submit application using action
- button.

For any Querry Call at 0304-5294163, 0307-6552984